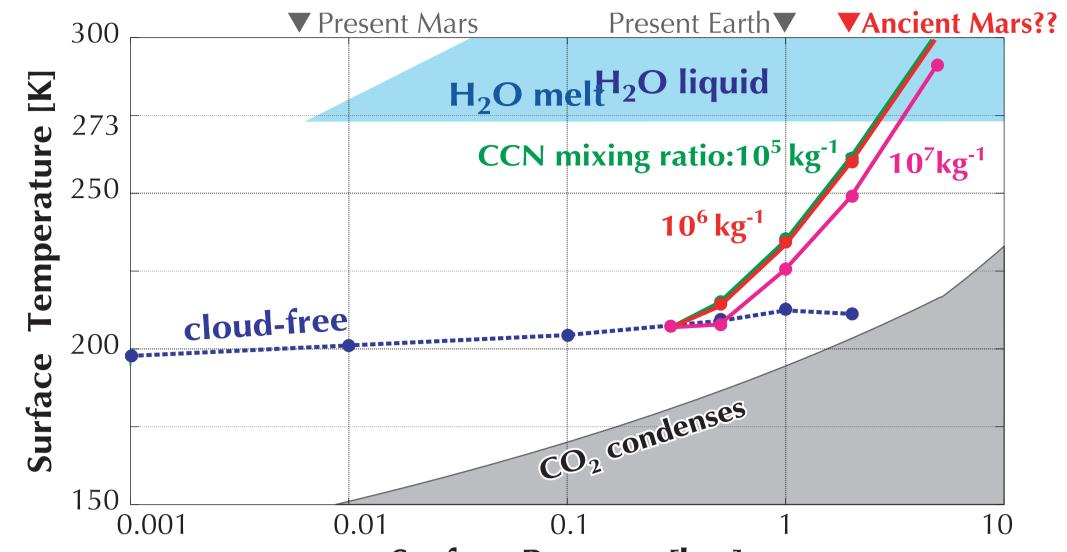
# Stratospheric $CO_2$ ice cloud greenhouse for sporadic warming of early Mars

Chihiro Mitsuda<sup>1</sup>, Tokuta Yokohata<sup>2</sup>, and Kiyoshi Kuramoto<sup>3</sup> <sup>1</sup>Department of Environmental System, Fujitsu FIP Corporation, <sup>2</sup>Research Institute for Global Change, Japan Agency for Marine-Earth Science and Technology, <sup>3</sup>Department of Cosmosciences, Faculty of Science, Hokkaido University

### Summary

The scattering greenhouse effect of  $CO_2$  ice cloud has been proposed as a potential mechanism for keeping the Martian climate warm enough to support flowing water under a faint young Sun. Previous studies have shown that such warm climate is possibly achieved if a cloud layer with optimal ranges of particle size and optical depth is placed in dense CO<sub>2</sub>-H<sub>2</sub>O atmosphere. However, it has not been examined how such an optimal cloud layer could be formed.

In this study, we suggest that cloud particle size is automatically adjusted so the cloud layer as to satisfy radiative equilibrium assuming cloud formation by radiative cooling instead of moist convection. Adjusted CO<sub>2</sub> ice cloud layer can induce strong greenhouse effect with strong dependency on mixing ratio of cloud condensation nuclei (CCN). This seems consistent with



intermittent warming suggested by modest erosion of ancient cratered terrain because Martian paleoclimate might fluctuate between warm and cold states induced by the variation of nuclei mixing ratio.

#### Surface Pressure [bar]

Relationship between the surface pressure and temperature of CO<sub>2</sub>-H<sub>2</sub>O atmosphere on early Mars. The solid curves include cloud formation owing to radiative cooling and the dash curve neglects it. The dot curve represents the saturation temperature of CO<sub>2</sub>. The aqua region in the upper-right of figure represents the condition that liquid water exists stably.

### Introduction

#### The scattering greenhouse effect of CO<sub>2</sub> ice cloud


- is candidate mechanism to explain the warm climate which allows valley networks to form on early Mars.
- + The greenhouse effect of dense CO<sub>2</sub>-H<sub>2</sub>O atmosphere cannot simply explain the warm climate because the increase in temperature at upper troposphere due to CO<sub>2</sub> condensation would significantly weaken the greenhouse effect (Kasting 1991).

#### In previous studies (Pierrehumbert and Erlick 1998, Mischna et al. 2000) 0.0001

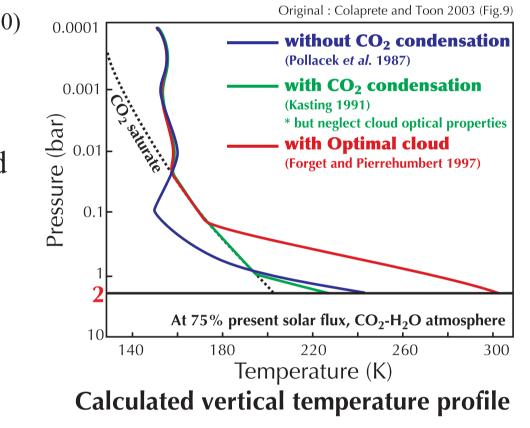
- The strength of greenhouse effect strongly depends on the cloud parameters such as particle size and optical depth.
- However, the estimation of cloud parameters have been considered as a difficult problem so far
- + supposing that cloud formation is mainly driven by **moist convection** like that in the terrestrial troposphere.

### In this study

- We estimate cloud parameters and induced

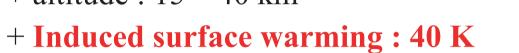


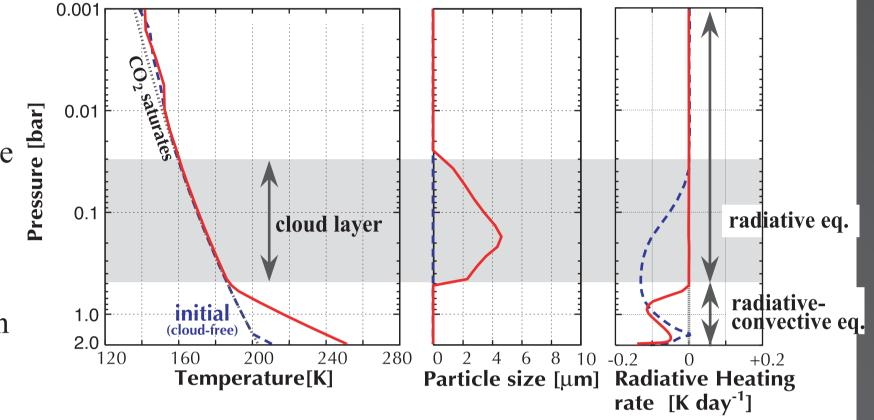
Valley networks



## **Results1: temperature and cloud particle size profile**

- -Parameter set
- + Surface pressure: 2 bar
- + CCN mixing ratio: 10<sup>7</sup> kg<sup>-1</sup>
- The cloud layer reaches the terminal state
- which satisfies radiative equilibrium
- + cloud particle size (ave.) : 3.5 micron
- +  $CO_2$  icepath : 0.036 kg m<sup>-2</sup>
- Optical depth : 1.4 @  $\lambda = 20$  micron
- + altitude : 15 40 km





- The negative feedback mechanism between the cloud particle size growth and cloud radiative cooling controls terminal particle size.

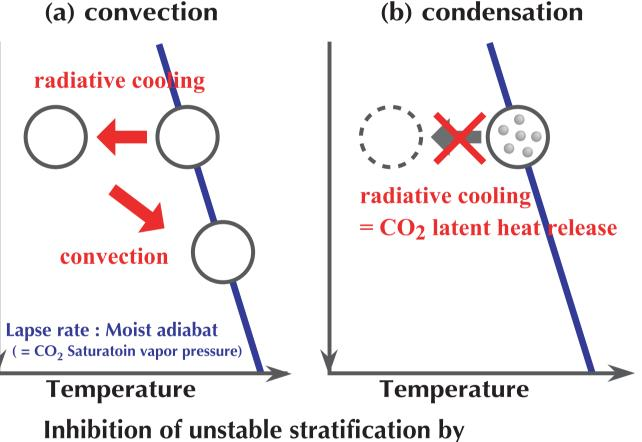
- This feedback is caused by

- + increase in the absorbance of the cloud layer with size growth,
- + increase in incident infrared radiation to cloud from lower atmosphere.
  - As cloud particles grow over 2 up to 15 micron in size, the cloud induces stronger warming.

### **Results2: parameter dependency**

greenhouse effect assuming cloud formation by local radiative cooling instead of moist convection.

- + Unstable stratification is not necessary to be formed by radiative cooling because the major atmospheric component  $CO_2$  is condensable.
  - Latent heat release with CO<sub>2</sub> condensation can inhibit it.
- + Furthermore, if cloud becomes to receive net radiative heating as it grows, the cloud parameters would be autonomously adjusted to achieve the radiative equilibrium in each  $CO_2$ cloud layer.



condensation of major atmospheric component

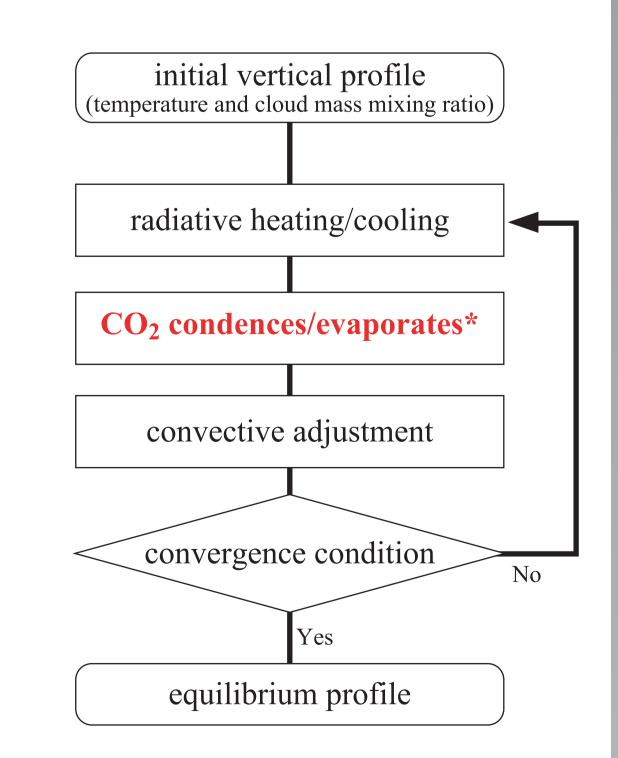
# 1-D radiative-convective model with cloud formation

### Assumptions

- condensation time << convective time
- + unstable stratification is inhibited by condensation
- Cloud particles stay each level and do not coagulate each other.
- + CCN mixing ratio is kept constant in a run.
- Cloud particle size is uniform in each layer.

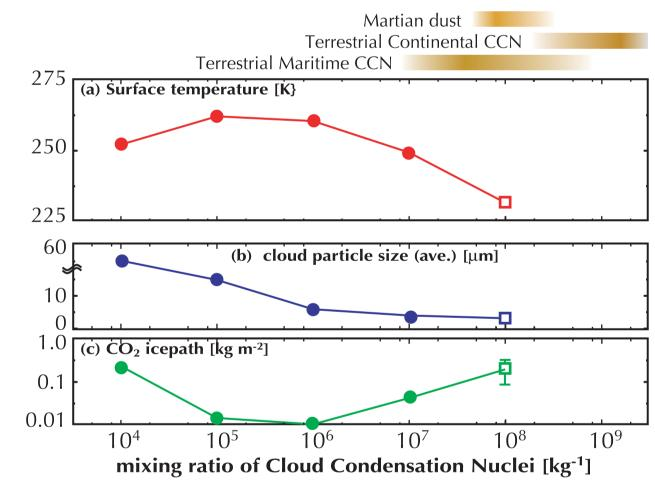
### Radiative model (in detail; Mitsuda *et al.* 2006)

- Two-stream approximation (Toon *et al.* 1989)

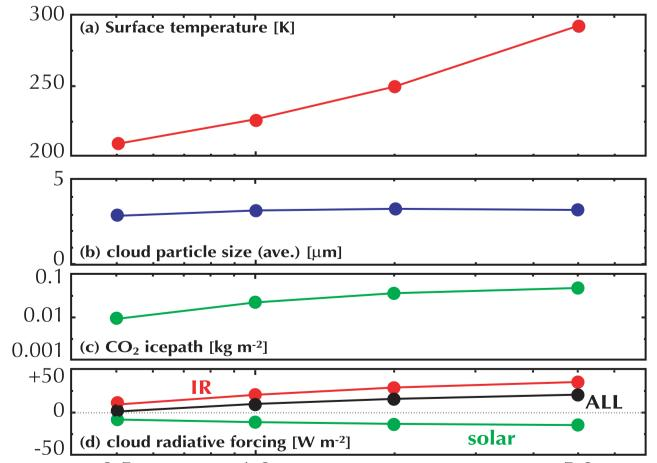


### on CCN mixing ratio

- With increasing the mixing ratio, terminal particle size decreases owing to increase in feedback response.
- Surface temperature takes maximal value at 10<sup>5</sup> kg<sup>-1</sup>. + Cloud has particle size adequate to reflect 20 micron band, one of the atmospheric window.
- CCN mixing ratio  $< 10^8 \text{ kg}^{-1}$
- + Atmosphere and cloud converge into terminal state.
- CCN mixing ratio  $> 10^8 \text{ kg}^{-1}$ 
  - + Cloud has oscillatory solution.
    - Cloud becomes too optically thick to converge into terminal state.
    - Cloud oscillation little influences the temperature profile because oscillation period is much shorter than radiative relaxation time of troposphere.
- CCN mixing ratio  $> 10^9 \text{ kg}^{-1}$ 
  - + CO<sub>2</sub> atmosphere condenses onto the surface resulting in the climate collapse.
    - Cloud particle becomes too small to cause greenhouse effect.
    - The surface temperature cannot approach equilibrium value if it decreases to CO<sub>2</sub> condensation temperature.



Surface temperature (a), cloud particle size (b) and ice path (c) as functions of CCN mixing ratio for 2 bar atmosphere. The circles and the squares respectively show cloud convergence and ossiallaion solutions. Typical mixing ratios of CCN in the terrestrial atmosphere (Mizuno 2000) and dust in Martian atmosphere (Pollack et al. 1979) are shown for comparison.



+  $\delta$ -Eddington approximation @solar radiation + Hemispheric mean approximation @IR radiation - Gaseous absorption: correlated k-distribution method + CO<sub>2</sub>, H<sub>2</sub>O line absorption (HITRAN 2004 + HITEMP)

- + CO<sub>2</sub> pressure-induced absorption (Kasting *et al.* 1984)
- +  $H_2O$  continuum absorption (Roberts *et al.* 1976)
- + CO<sub>2</sub> continum absorption (Mitsuda *et al.* 2006)
- Cloud absorption & reflection : Mie theory
- + CO<sub>2</sub> pure ice (Warren 1986)

### Settings

- atmospheric components: CO<sub>2</sub> and saturated H<sub>2</sub>O
- layer number: 50
- surface albedo: 0.2
- solar luminosity: 75 % of the present value (Gough 1981) - time step:  $25 - 10^4$  sec
- convergence condition: maximum  $dT/dt < 10^{-8}$  K sec<sup>-1</sup>
- parameters: surface pressure and CCN mixing ratio
- initial vertical profile:
  - + radiative-convective equilibrium profile at cloud-free condition

### **\*CO<sub>2</sub> condensation scheme**

- adjusts atmospheric temperature and cloud mass density to satisfy CO<sub>2</sub> gas-solid equilibrium.
- Condensed CO<sub>2</sub> is left at each altitude with forming  $CO_2$  ice cloud.

### on surface pressure

- The surface temperature increases with increasing the surface pressure.
  - + The CO<sub>2</sub> condensation level expands and the thicker cloud is formed.

#### 0.5 1.0 5.0 Surface pressure [atm]

Surface temperature (a), cloud particle size (b), ice path (c) and cloud radiative forcing (d, IR:  $< 4000 \text{ cm}^{-1}$ , SLR:  $> 4000 \text{ cm}^{-1}$ ) as functions of surface puressure under constant CCN mixing ratio of 10<sup>7</sup> kg<sup>-1</sup>. The format of this figure is same as upper one except the horizontal axis.

### References

- Colaprete, A. and Toon, O. B., 2003, J. Geophys. Res., 108, E4, 5025-5047 Gough, D. O., 1981, Sol. Phys., 74, 21-34 HITRAN2004/HITEMP, http://www.hitran.com Jakosky, B. M. and Phillips, R. J., 2001, *Nature*, **412**, 237–244 Kasting, J. F., 1991, *Icarus*, **91**, 1–13 Kasting, J. F., Pollack, J. B. and Crisp, D., 1984, J. Atmos. Chem., 1, 403–428 Mischna, M. A., Kasting, J. F. and Freedman, R., 2000, Icarus, 145, 546-554 Mitsuda, C., Yokohata, T. and Kuramoto, K., 2006, Proc. of the 39th ISAS
- Lunar and Planetary Sympsium, in press Pierrehumbert, R. T. and Erlick, C., 1998, J. Atmos. Sci., 55, 1897–1903
- Pollack, J. B., Colburn, D. S., Flasar, F. M., Kahn, R., Carlston, C. E. and Pidek, D., 1979, J. Geophys. Res., 84, 2929–2945 Pollack, J. B., Kasting, J. F., Richardson, S. M. and Polokaoff, K., 1987, *Icarus*, **71**, 203–224 Roberts, R. E., Biberman, L. M. and Selby, J. E. A., 1976, Appl. Opt., 15, 2085-2090 Toon, O. B., McKay, C. P., Ackerman, T. P. and Santhanam, K., 1989, J. Geophys. Res., 94, 16287-16301 Warren, S. G., 1986, Appl. Opt., 25, 2650–2674 Yokohata, T., Kosugita, K., Odaka, M. and Kuramoto, K., 2002, Proceedings of the 35th ISAS Lunar and Planetary Syposium, 13–16